

FLOMAX 10 2" x 2" Self Priming Centrifugal Pump

FLOMAX® 10 self-priming centrifugal pumps are capable of creating vacuum sufficient to lift liquids from heights up to 25 feet above the source. Once primed, the pump's built in flapper valve will maintain a full column of liquid in the suction line.

A FLOMAX® 10 PumPAK® is a fully assembled and run tested pump end that can be easily coupled to a number of drivers such as hydraulic motors, 182TC and 184TC frame motors and gas engines. A bearing pedestal is also available for T-frame motor or belt drive.

Standard features include stainless steel drive sleeve, stainless steel fasteners, renewable wear plate, and a semi-open dynamically balanced impeller.

The FLOMAX® series of pumps are commonly used in Industrial, OEM, Agricultural and Marine applications, such as: Bilge Pumps, Auxiliary Fire Pumps, Ballast Transfer Pumps, Washdown Pumps, Fertilizer and Pesticide Pumps, Applicators & Sprayers, Blending Pumps, Nurse Tanks, Bulk Transfer Pumps and much more.

ABS Type Approval for the Flomax 15 and 10 - Download PDF

Application

- Agricultural
- Industrial
- Marine
- OEM

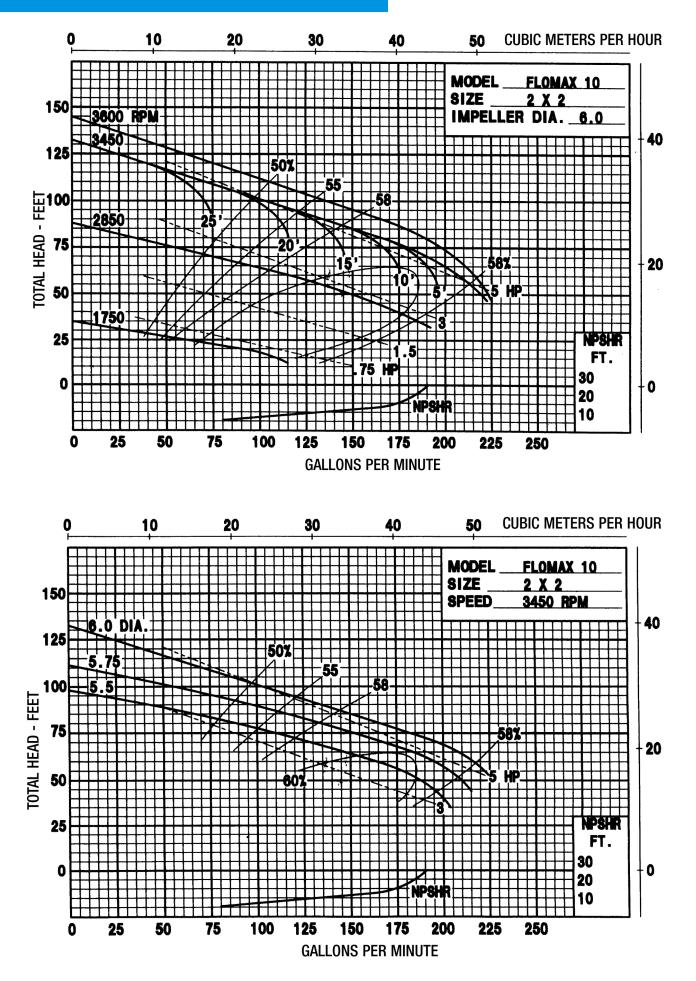
Features

- Renewable wear plate
- Stainless steel drive sleeve
- Stainless steel fasteners
- Up to a 25' suction lift

SPECIFICATIONS:

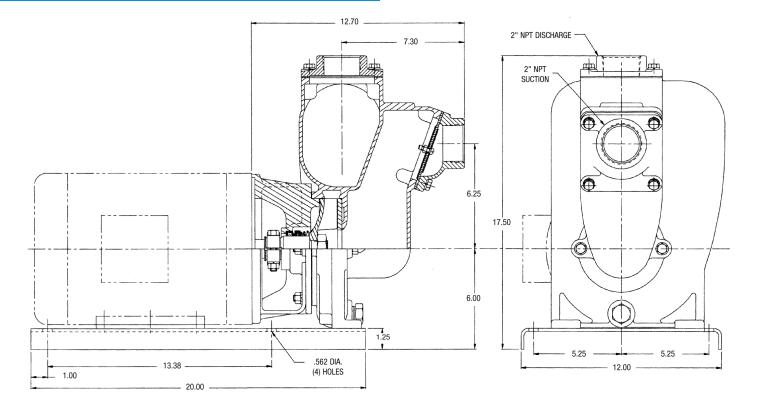
Suction And Discharge	2" x 2" NPT
Materials Of Construction	Bronze, Cast iron
Flow	Up to 225 GPM
Head Feet	Up to 145'
Impeller	6.0" max. diameter, semi-open
Motor	Up to 7.5 HP
Drive Options	Close coupled 184TC, Engine mount 11 HP, Engine mount 13 HP, Engine mount 5.5 HP, Engine mount 6.5 HP, Pedestal, PumPAK® (without motor)
Seal	Special seal material combinations available (consult factory), Standard carbon / ceramic / Viton
Options	Base plate pictured above is optional, Double seal available for dry run applications, Hydraulic motor .73 cu. in.
Max Solid Size	.625"

FLOMAX 10

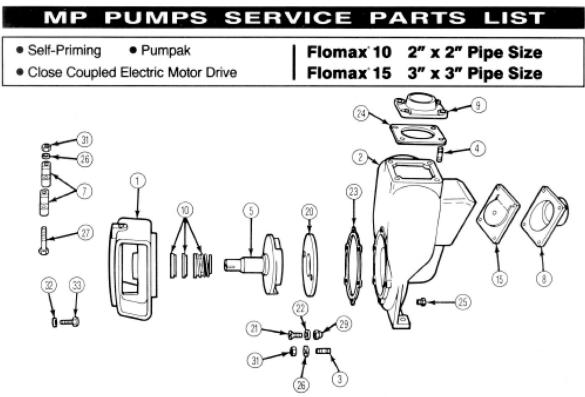




34800 BENNETT - FRASER, MI 48026-1686 (586) 293-8240 - FAX (586) 293-8469 (800) 563-8006 - www.mppumps.com FLOMAX 10







IMPORIANT: When ordering parts, specify model and serial number shown on nameplate. N/S means "not shown" in exploded view of parts.

				QUANTITY REQUIRED F		JUIKED PER MODI	ER MODEL	
ITEM PART NO.		DESCRIPTION	CAST		T IRON	ALUMINUM	BRONZE	
IIEM.	FARI NO.	DESCRIPTION	FLOMAX 10-2"	21366	21421	21364	21365	
			FLOMAX 15-3"	21384	21428	21382	21383	
DUSIN	IG							
	24304	Housing Assembly - Cast Iron - Inc:		1	1			
	22351	Housing - Cast Iron		.1				
	21261	Stud - \$.5 3/8" 6 - Housing to Adaptor		14	14			
		8 - Inlet and Outlet						
	21267	Drain Plug - S.S 1/4" NPT		1	1			
	24302	Housing Assembly — Aluminum - Inc:				1		
	22349 21261	Housing — Aluminum Stud - S.S 3/8"				14		
	21201	6 - Housing to Adaptor				14		
		8 - Inlet and Outlet						
	21267	Drain Plug - 1/4" NPT				1		
	24303	Housing Assembly - Bronze - Inc:					1	
	22350 21721	Housing - Bronze Stud - 3/8" - B					14	
		6 - Housing to Adaptor						
	01104	8 - Inlet and Outlet					T.	
	21186	Drain Plug - S.S 1/4" NPT		8	8	8	1	
	21291	Cap Screw - 3/8"		14	14	14		
	21268	Hex Nut - S.S. — 3/8" 6 - Adaptor to Housing		14	14	14		
		4 - Inlet Flange						
		4 - Outlet Flange						
	21230	Hex Nut - Bronze - 3/8"					14	
	21266	Lockwasher - S.S 3/8"		14	14	14		
		6 - Adaptor to Housing 4 - Inlet Flange						
		4 - Outlet Flange						
	26051	Lockwasher - Bronze - 3/8"					14	
	23040	Flapper Assembly		1	1	1	1	
	22240 22358	Gasket - Housing to Adaptor Gasket - Outlet Flange		4	4	4	4	
	22340	soomer - comer rande			,	-		
D								
MPS		pumpj, inc.				FORM 70	06-0	

34800 BENNETT • FRASER, MI 48026-1686 (586) 293-8240 • FAX (586) 293-8469 (800) 563-8006 • www.mppumps.com

PRINTED IN U.S.A.



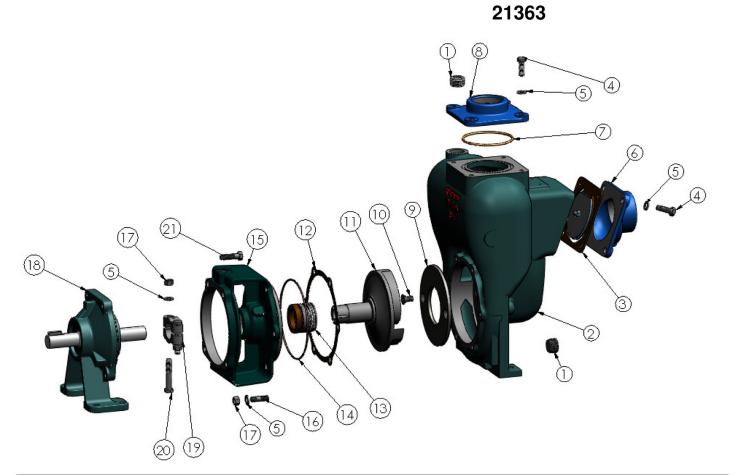
				QUANTITY REQUIRED PER MODEL				
ITEM	PART NO.	DESCRIPTION		CAST IRON ALUMINUM BRONZ				
	1		FLOMAX 10-2"	21366	21421	21364	21.365	
			FLOMAX 15-3"	21384	21428	21382	21383	
LANGE								
	-	51		1	1			
	22369 22367	Flange - 2" - Inlet - Cast Iron Flange - 2" - Inlet - Aluminum		1		1		
8	22368	Flange - 2" - Inlet - Br.					1	
ŝ	22468	Flange - 3" - Inlet - Cast Iron		1	1			
6	22466	Flange - 3" - Inlet - Aluminum				1		
8	22467	Flange - 3" - Inlet - Br.					1	
)	22372	Flange - 2" - Outlet - Cast Iron		1	1	10.20		
1	22370	Flange - 2" - Outlet - Aluminum				1	1	
.	22371	Flange - 2" - Outlet - Br.		1	1		1	
ģ	22471 22469	Flange - 3" - Outlet - Cast Iron Flange - 3" - Outlet - Aluminum		1		1		
	22470	Flance - 3" - Outlet - Br.				•	1	
	EL TIO	Things - 2 - Gatter - 61.						
EAR PI	ATE							
	22376	Wear Plate Assembly - Steel - Inc:		1	1			
20	22244	Wear Plate - Steel		1	1			
21	21262	Flat Head Screw - S.S 3/8"		2	2			
2	21271	Annular Gasket - 5/8"		Z	2			
	22374	Wear Plate Assembly - Aluminum - Inc:				1		
20	223/4 22242	Wear Plate - Aluminum - Inc: Wear Plate - Aluminum				1		
21	21262	Flat Head Screw - 5.5 3/8"				2		
12	21271	Annular Gasket - 5/8"				ž		
251	22375	Wear Plate Assembly - Bronze - Inc.					1	
20	22243	Wear Plate - Bronze Flat Head Screw - 5.5 3/8"					1	
21	22360	Annular Gasket - 5/8"					2	
22	21271	Annular Gasket - 3/0					2	
29	21263	Acom Nut - S.S Wear Plate - 3/8"		2	Z	2		
29	26053	Acorn Nut - Bronze - Wear Plate 3/8"		-	-	-	2	
IMPELL	ER							
5	23386	Impeller Assembly - Cast Iron - Inc:						
	22417	Locknut - 1-14		1	1			
	22435	Sleeve - 1-1/8" Bore		1	1			
	22499	Impeller - Cast Iron		1	1			
	00004	toollog handle there has				,		
5	23384	Impeller Assembly - Aluminum - Inc: Locknut - 1-14				i		
	22417 22435	Sleeve - 1-1/8" Bore				î		
	22497	Inpeller - Aluminum				ĩ		
	*****	angolania - sanananan						
5	23385	Impeller Assembly - Br Inc:					1	
	22417	Locknut - 1-14					1	
	22435	Sleeve - 1-1/8" Bore					1	
	22498	Impeller - 8n					1	
N/S	22404	Shim - Impeller - S.S 3/4"		1	1	1	1	
		and the second sec						
CLAMP		Include the Accessible Accessible		1	1	1	1	
7	23039	Impeller Clamp Assembly - Inc: Clamp						
26	22356 21266	Lockwasher - S.S 3/8"		2	ž	ž	2	
20 27	21269	Capscrew - 5.5 3/8"		2 2 2 2	2 2 2 2 2	2 2 2 2 2 2 2	2 2 2 2 2 2 2 2 2 2 2 2 2 2 2 2 2 2 2 2	
31	21268	Hex Mut - 5.5 3/8"				2	2	
27	21269	Capscrew - S.S Clamp - 3/8"		2	2	z	2	
SEAL								
0	22361	Seal Assembly - Self-lubricated		1	1	1	1	
DAPTO	1							
1	22433	Adaptor - Cast Iron		1	1			
	22431	Adaptor - Aluminum				1		
	22432	Adaptor - Bronze			1000	4	1 4	
		Free and S.C. Advetor to Mator . 1	1.72					
12 13	21246 21254	Capscrew - S.S Adaptor to Motor - 1 Lockwasher - S.S Adaptor to Motor	172	2	4	2		



FORM 7006-C

PRINTED IN U.S.A.





Γ	ITEM NO.	PART NO.	DESCRIPTION	QTY.		ITEM NO.	PART NO.	DESCRIPTION	QTY.
_	1	41481	PIPE PLUG C.I 3/4" NPT	2	*	12	22240	GASKET .032 - NI-2085	1
	2	22351	HOUSING C.I.	1	*	13	22361	SEAL ASSY 1.5 TYPE 21 - VITON	1
٠	3	23040	FLAPPER ASSY. BUNA	1	*	14	29715	O RING - VITON	1
	4	21291	CAPSCREW S.S 3/8-16 X 1.13	8		15	22348	ADAPTER C.I.	1
	5	21266	LOCKWASHER S.S 3/8	4		16	21260	STUD 3/8-16 X 1.32 S.S.	6
	6	22369	SUCTION FLANGE - C.I.	1		17	21268	HEXNUT S.S 3/8-16	8
*	7	37138	O RING	1		18	26163	PEDESTAL ASSY. C	1
	8	22372	DISCHARGE FLANGE - C.I.	1		19	22356	CLAMP S.S 1"	2
*	9	22244	WEAR PLATE STEEL	1		20	21269	CAPSCREW S.S 3/8-16 X 2.25	2
	10	37115	FLAT HD SCREW S.S 3/8-16	2		21	21259	CAPSCREW HEX HEAD S.S 3/8-16 X 1.38	4
	11	23038	IMPELLER DUCTILE - 6.0 DIA.	1					

*RECOMMENDED REPLACEMENT PARTS

